

## STATISTICS ON CAUSES OF DEATH, MALAYSIA, 2022

















# ISTICS ON CAUSES OF DEATH, MALAYSIA, 2022



COVID-19 infection (due to)

Ischaemic heart diseases

13.7%



Pneumonia



Cerebrovascular diseases



Transport accidents



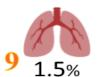
1.8% Diabetes mellitus



Malignant neoplasm of trachea, bronchus and lung



Hypertensive diseases

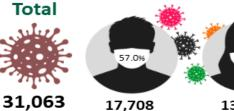


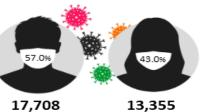
Chronic lower respiratory diseases



Malignant neoplasm of colon, rectum and anus

#### COVID-19 infection (due to)





# The causes of death COVID-19 infection (due to) by major ethnic group





17.9% 18.5%

16.3%

19.5%

#### The principal causes of death by age group



0-14 years

21.3%

COVID-19 infection

15-40 years

23.4%


COVID-19 infection

41-59 years

18.5% COVID-19 infection

60 years and over

The principal causes of maternal death



Note: The analysis is based on medically certified causes of death

Source: Statistics on Causes of Death, Malaysia, 2022, Department of Statistics Malaysia







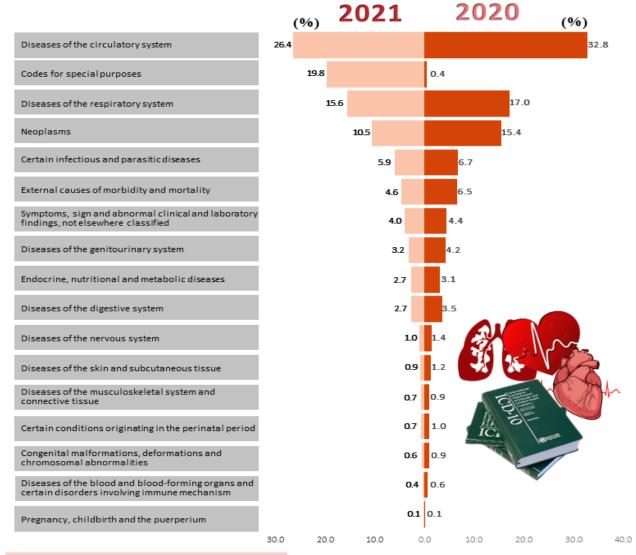








### Medically certified causes of death\*, Malaysia, 2020-2021



Note: \* The analysis is based on three (3) digits code of ICD 10

Source: Statistics on Causes of Death, Malaysia, 2022, **Department of Statistics Malaysia** 







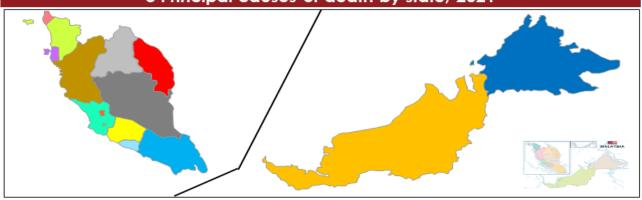












JOHOR Total deaths: **16,936** 

3,841(22.7%) £ : 2,021(119x) (11.7x)

KEDAH

Total deaths: **14,897** 2,470(16.6k) 69 : 2,243(15.1%) 2,142(14.4%)

世 KELANTAN

> Total deaths: 9,724 £ 2,041(210x) **3**: 1,286(13.2%) 60 : 943 (9.7%)

MELAKA

(\*

Total deaths: 4,761 944 (19.8%) **№**: 781 (16.4%)

NEGERI SEMBILAN

Total deaths: 6,908 (1,323(19.2x) 971 (14.1%) 63 : 641(9.3K)

PAHANG Total deaths: 6,789

£ : 1,027(15.1%) 802 (11.8%) 60 : 744 (110x)

PERAK

Total deaths: 15,425 (i): 1,616(105%) : 1,482(9.6%)

**PERLIS** 

63 : 424 (8.9x)

Total deaths: 1,357 240(17.7x) 69 : 169 (12.5k) : 139(10.2%)

PULAU PINANG

Total deaths: 9,736 1,761(181x)

£: 1,495(15.4x) 63 : 1,184(12.2x) SABAH

Total deaths: **11,215** 2,522(22.5%) (i): 1,000(89x)

687 (6.1%)

SARAWAK Total deaths: **10,238** 

(15.8%) £ : 864 (8.4%) 69 : 747 (7.3x)

(\*

SELANGOR Total deaths: **31,391** 

9,632(30.7%) 3,650(116x) 3 : 3,620(115x)

(\*

TERENGGANU

Total deaths: **6,667** \_\_\_\_\_\_ 1,017(15.3×) 752 (113%) 723(108%)

W.P. KUALA LUMPUR

Total deaths: 10,520 (a): 2.682(25.5%) (14.0x) 1,476

**f**: 1,279(12.2%)

W.P. LABUAN

Total deaths: 445 140(31.5x) 6 : 51 (115x) (6.7%)

W.P. PUTRAJAYA

Total deaths: 242 (i): 30 (12.4%) (11.2%) £ : 24 (9.9%)

COVID-19 infection (due to) 🥻 ischaemic heart diseases 🚯 Pheumonia Hypertensive diseases 🚳 Cerebrovascular diseases

Note: The analysis is based on medically certified causes of death

Source: Statistics on Causes of Death, Malaysia, 2022, Department of Statistics Malaysia

- The number of deaths in 2021 increased 34.5 per cent from 166,970 deaths in 2020 due to excess death during COVID-19 pandemic. Medically certified deaths improved to 70.0 per cent (157,251) of 224,569 deaths while 30.0 per cent (67,318) was non-medically certified deaths.
- COVID-19 infection (due to) is the principal causes of death in Malaysia which recorded 31,063 deaths or 19.8 per cent of the 157,251 medically certified deaths in 2021. Ischaemic heart diseases was the second highest causes of death with 13.7 per cent followed by Pneumonia (11.1%), Cerebrovascular diseases (6.5%) and Transport accidents (1.9%).
- COVID-19 infection (due to) was the main causes of death for males and females with 17,708 and 13,355 deaths, respectively.
- The principal causes of death for major ethnic groups in Malaysia was COVID-19 infection (due to) with Malay (17.9%), Other Bumiputera (18.5%), Chinese (16.3%) and Indians (19.5%).
- All age groups recorded COVID-19 infection (due to) as the leading causes of death except for the age group of 0-14 years which recorded Transport accidents as the main causes of death.
- Nine states recorded COVID-19 infection (due to) as the principal causes of death in 2021 except for Kedah, Kelantan, Pahang, Perak, Perlis and Terengganu. These states recorded Ischaemic heart diseases as the principal causes of death. Meanwhile, only W.P. Putrajaya recorded Pneumonia as the principal causes of death at 12.4 per cent.

The full publication of the Statistics on Causes of Death, Malaysia, 2022 can be downloaded through eStatistik portal.

# Released by: DEPARTMENT OF STATISTICS MALAYSIA 27 October 2022

#### **Contact person:**

#### **Baharudin Mohamad**

Public Relation Officer Strategic Communication and International Division Department of Statistics, Malaysia

**Tel**: +603-8885 7942 **Fax**: +603-8888 9248

Email: baharudin[at]dosm.gov.my

#### **Contact person:**

Baharudin Mohamad Public Relation Officer Strategic Communication and International Division Department of Statistics Malaysia

Tel: +603-8090 4681 Fax: +603-8888 9248

Email: baharudin[at]dosm.gov.my

Copyright © 2025 Department of Statistics Malaysia Official Portal. All Rights Reserved.